
DONUT 12





USER'S MANUAL rel. 1.1 **GB**



Le informazioni contenute in questo documento sono state attentamente redatte e controllate. Tuttavia non è assunta alcuna responsabilità per eventuali inesattezze. Tutti i diritti sono riservati e questo documento non può essere copiato, fotocopiato, riprodotto per intero o in parte senza previo consenso scritto della D.T.S.

D.T.S. si riserva il diritto di apportare senza preavviso cambiamenti e modifiche estetiche, funzionali o di design a ciascun proprio prodotto. D.T.S non assume alcuna responsabilità sull'uso o sull'applicazione dei prodotti o dei circuiti descritti.

The information contained in this publication has been carefully prepared and checked. However, no responsibility will be taken for any errors. All rights are reserved and this document cannot be copied, photocopied or reproduced, in part or completely, without prior written consent from D.T.S.

D.T.S. reserves the right to make any aesthetic, functional or design modifications to any of its products without prior notice. D.T.S. assumes no responsibility for the use or application of the products or circuits described herein.

Les informations contenues dans le présent manuel ont été rédigées et contrôlées avec le plus grand soin. Nous déclinons toutefois toute responsabilité en cas d'éventuelles inexactitudes. Tous droits réservés. Ce document ne peut être copié, photocopié ou reproduit, dans sa totalité ou partiellement, sans le consentement préalable de D.T.S.

D.T.S. se réserve le droit d'apporter toutes modifications et améliorations esthétiques, fonctionnelles ou de design, sans préavis, à chacun de ses produits. D.T.S. décline toute responsabilité sur l'utilisation ou sur l'application des produits ou des circuits décrits.

Las informaciones contenidas en este documento han sido cuidadosamente redactadas y controladas. Con todo, no se asume ninguna responsabilidad por eventuales inexactitudes. Todos los derechos han sido reservados y este documento no puede ser copiado, fotocopiado o reproducido, total o parcialmente, sin previa autorización escrita de D.T.S.

D.T.S. se reserva el derecho a aportar sin previo aviso cambios y modificaciones de carácter estético, funcional o de diseño a cada producto suyo. D.T.S. no se asume responsabilidad de ningún tipo sobre la utilización o sobre la aplicación de los productos o de los circuitos descritos.

INDEX:

1- SYMBOLS	4
2- GENERAL WARNING	4
3- GENERAL WARRANTY CONDITIONS	4
4- TECHNICAL FEATURES	5
5- ACCESSORIES	6
6- IMPORTANT SAFETY INFORMATION	7
6.1 Fire prevention	7
6.2 Prevention of electric shock	7
6.3 Safety	7
6.4 Maintenance	8
6.5 Waste Electrical and Electronic Equipment directive	8
7- CONNECTIONS	9
8- CONNECTIONS DIAGRAM	10

1- SYMBOLS

Graphic symbols used on this manual:



THIS SYMBOL INDICATES A HOT SURFACE



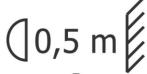
THIS SYMBOL INDICATES ELECTRIC SHOCK RISK



THIS SYMBOL INDICATES GENERAL RISK



THIS SYMBOL INDICATES THE MAXIMUM OPERATING AMBIENT TEMPERATURE



THIS SYMBOL INDICATES THE MINIMUM DISTANCE FROM THE ILLUMINATED OBJECTS



THIS SYMBOL MEANS "DO NOT STARE AT THE OPERATING LIGHT SOURCE"



THIS SYMBOL INDICATES PHOTOBIOLOGICAL SAFETY



THIS SYMBOL INDICATES THE EUROPEAN COMMUNITY DIRECTIVE 2012/19/EU ON WASTE ELECTRICAL AND ELECTRONIC EQUIPMENT (WEEE)

2- GENERAL WARNING

Read the instruction contained in this user manual carefully, as they give important information regarding safety during installation, use and maintenance.

The unit is not for household use and must be installed by a qualified electrician or experienced person.

3- GENERAL WARRANTY CONDITIONS

The unit is guaranteed for 36 months from the date of purchase against manufacturing material defects.

The warranty covers defects in materials and workmanship. The warranty is not appliable where a defect is caused by misuse or unauthorised repair of the product. Any functional or/and physical modification of the product is not allowed.

4- TECHNICAL FEATURES

Product codes:

03.DN005.F08 DONUT 12 FC Ultra-Narrow lenses **DONUT 12 FC Narrow lenses** 03.DN005.F10 **DONUT 12 FC Medium lenses** 03.DN005.F25 03.DN005.F40 DONUT 12 FC Wide lenses DONUT 12 FC 24Vdc Ultra-Narrow lenses 03.DN007.F08 DONUT 12 FC 24Vdc Narrow lenses 03.DN007.F10 03.DN007.F25 DONUT 12 FC 24Vdc Medium lenses DONUT 12 FC 24Vdc Wide lenses 03.DN007.F40

Output

12 Full Color (RGBW) LEDs Lumens: 4800 @ 700mA

LED lifespan: 50.000 hours (70% lumen output)

Optical group

4 lenses sets available: Ultra-Narrow, Narrow, Medium, Wide

Color generation

16 million colors

Wide palette of pure uniform whites with variable linear color temperature (2700K-8000K)

Power supply **DONUT 12 FC**

External PSU:

DRIVENET 28C DIN @ 48Vdc

DRIVENET 28 EZ / 416 / 832 (full range 100-240Vac 50-60 Hz)

DRIVENET 1664 (range 180-240Vac 50-60 Hz)

DONUT 12 FC 24Vdc

External PSU:

DRIVENET 832 POWER 24Vdc (full range 100-240Vac 50-60 Hz)

*The maximum current for all outputs must be set to 1400mA

Power consumption: 120W max

Connections

End-stripped 8-pole cable (5 m length)

Operating temperature

-20° / 40°C

Physical

IP68

IK protection degree: IK09

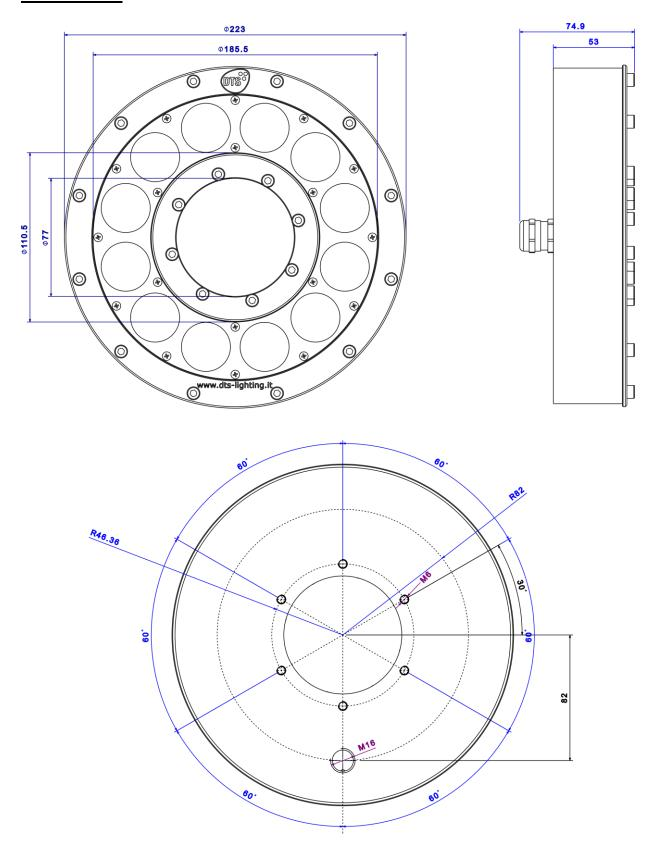
Housing: Bronze / Stainless steel

Weight: 8.3 Kg

Certifications



DIMENSIONS



5- ACCESSORIES

Optional (on request)

• 8-pole underwater cable (code 0509C123)

6- IMPORTANT SAFETY INFORMATION

Minimum distance from the closest illuminable surface: 0,5 m.



6.2 Prevention of electric shock:

Class II LED product according to standard IEC 60598-1.



Risk group 2 product according to IEC 62471. Risk Group 2

CAUTION. Do not look directly into the light output. May be harmful to the eyes and skin.

Do not stare at the operating light source.

The unit is not for household use and must be installed by a qualified electrician or experienced person.

LEDs are not replaceable.

The external surface of the unit may exeed 50°C; never handle the unit until at least 5 minutes have elapsed since the unit was turned off.

Never install the unit in an enclosed area lacking sufficient air flow.

The ambient temperature should not exceed 40°C. t_a 40°C

Refer to local norms in case of underwater installation. Max immersion depth: 2 m.

6.4 Maintenance:

DONUT is made on Bronze and 316 Stainless Steel.

Bronze:

Bronze is a durable material with strong anti-corrosion properties.

Bronze can be easily scratched or marred with improper care and it oxidizes if not periodically maintained. Routine cleaning and polishing are required in order to maintain the brilliance of the surface.

Always wear clean gloves when handling the unit, direct contact with bare hands may cause a fast oxidation of the handled surface.

Do not expose the unit to air contaminants as heavy exhaust or solvent fumes.

Do not use cleaning or polishing products containing harsh chemicals (ammonia or chlorine) or abrasive chemicals.

Do not use any cleaning towels that are abrasive. Use only microfiber towels. If unsure about the suitability of a product for cleaning bronze, contact DTS.

Maintenance period can vary depending on water quality and environment conditions.





316 Stainless Steel:

316 Stainless Steel is a durable material with strong anti-corrosion properties. With proper care and maintenance, it will maintain an optimal appearance over a long service life.

Exposure to high-saline environments, chlorides, abrasive chemicals, or carbon steel will diminish its anti-corrosion properties and increase the risk of damage.

Always wear clean gloves when handling the unit.

Do not weld, cut, drill or grind carbon steel near the unit before installation. Resulting particles will contaminate and rust stainless steel.

Do not clean stainless steel in direct sunlight or excessive temperatures.

Do not use cleaning products containing chlorides (i.e. hydrochloric acid) or other abrasive chemicals. Do not use high-pressure cleaners.

If unsure about the suitability of a product for cleaning stainless steel, contact DTS. Routine cleaning with soap and water is usually sufficient to maintain the corrosion resistance and appearance of 316 Stainless Steel. Use a soft nylon brush to remove any accumulated dirt.

Wash with mild soap or detergent, then rinse in clean water and wipe dry with a soft cloth.

If signs of corrosion appear, clean immediately. To avoid progression of damage, identify and address problems as early as possible.

Heavy damage includes structural compromises such as visible dents, cracks, breaks and rust that can undermine the integrity of a product. Heavily damaged products should be removed from service until a repair or replacement can be made. To prevent worsening of damage, any significant rust should be removed as soon as possible. If any parts are broken or missing, contact DTS to determine the availability of replacements. Replace any screw only by 316 stainless steel screws. To replace cable or gaskets, contact DTS. Maintenance period can vary depending on water quality and environment conditions.

ective:

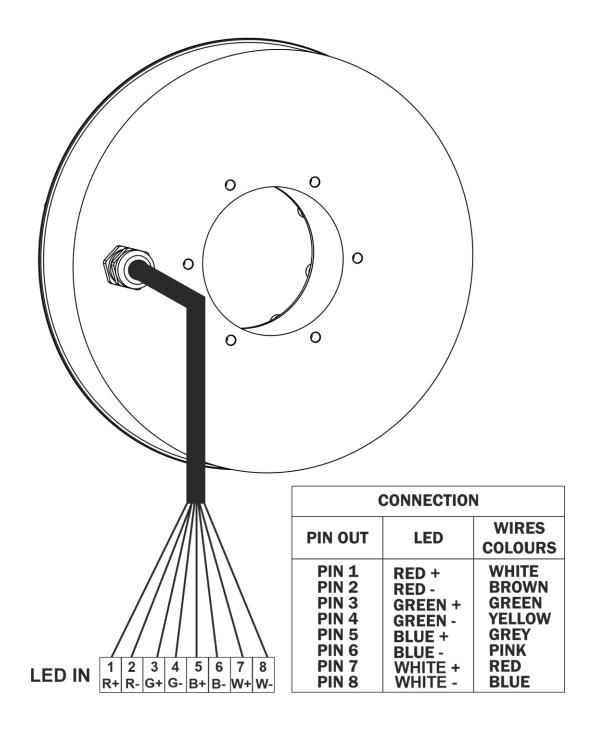
6.5 Waste Electrical and Electronic Equipment (WEEE) directive:

The machine, accessories and packaging should be sorted for environmental-friendly recycling.

For EC countries: according to the European Directive 2012/19/EU for Waste Electrical and Electronic Equipment and its implementation into national right, luminaires that are no longer usable must be collected separately and disposed of in an environmentally correct manner.

7- CONNECTIONS

DONUT 12 FC and DONUT 12 FC 24Vdc is provided with an end-stripped 8-pole cable (5 m length).



The maximum distance between DRIVENET PSU and DONUT 12 FC unit should not exceed 100 meters.

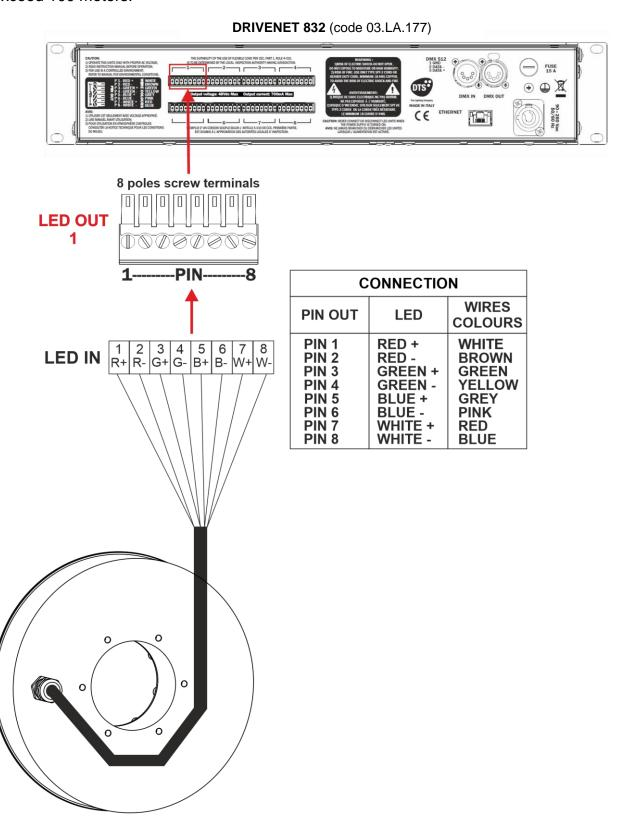
The maximum distance between DRIVENET 832 POWER 24Vdc PSU and DONUT 12 FC 24Vdc unit should not exceed 50 meters.

8- CONNECTION DIAGRAMS

DONUT 12 FC

The maximum number of DONUT 12 FC unit connectable to each output of the DRIVENET 28 EZ / 416 / 832 or 1664 PSU is 1 piece.

The maximum distance between DRIVENET PSU and DONUT 12 FC unit should not exceed 100 meters.

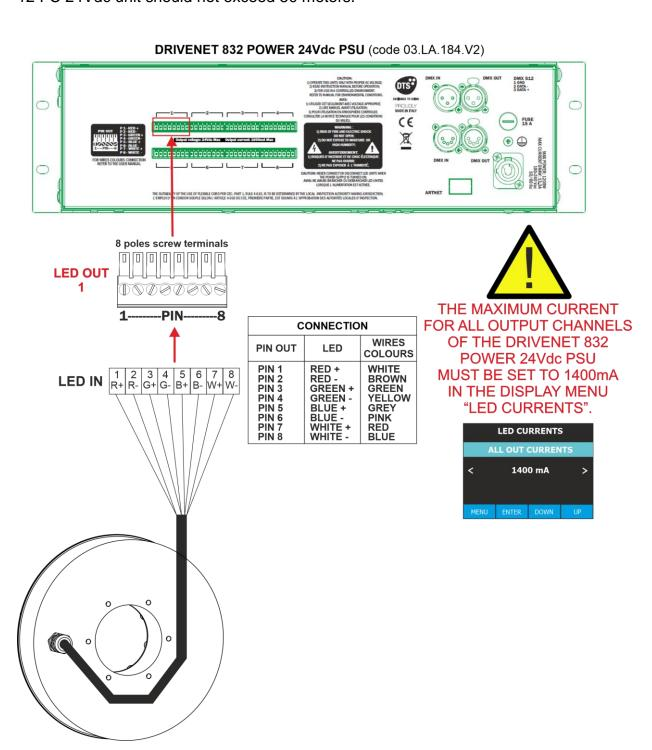


8- CONNECTION DIAGRAMS

DONUT 12 FC 24Vdc

The maximum number of DONUT 12 FC 24Vdc unit connectable to each output of the DRIVENET 832 POWER 24Vdc PSU is 1 piece.

The maximum distance between DRIVENET 832 POWER 24Vdc PSU and DONUT 12 FC 24Vdc unit should not exceed 50 meters.



ISO 9001:2015

DTS quality system is certified to the ISO 9001:2015 standard



05171342



MADE IN ITALY

D.T.S. Illuminazione s.r.l.

Via Fagnano Selve 12- • 47843 Misano Adriatico (RN) Italy Tel.: +39 0541 611131 • Fax +39 0541 611111 info@dts-lighting.it

www.dts-lighting.it